### **BEARING OPTIONS**



# **General Duty Casters**



**FEATURES** 

- Top Plate & Yoke: Heavily embossed, formed steel to extend caster life under rugged conditions
- Swivel Section: Fully hardened double ball bearing raceways
- Kingpin: 1/2" hydraulically formed steel rivet
- Axle: 3/8" diameter hollow axle with lock nut
- Finish: All rigs are zinc plated to resist rust and corrosion.
- Alternate or custom caster configurations available

**Rigid Plate Dimensions** Wheel Diameter **Swivel Plate Dimensions** 3-5/8" (92mm) 3-5/8" (92mm) 2-15/16" (75mm) 2-15/16" (74.5mm) 0 21/64" (8.5mm) 11/32″ (9mm) 2-9/16" Æ. θĐ 2-1/2 (65mm) 3" (72.2mm) (63.4mm) ζ¢ 1-3/4" 1-3/4 (44.7mm) 44.5mm) Ð Φ  $(\pm)$ 3-5/8" (105mm) 3-5/8" (92mm) 2-15/16" (75.4mm) 2-15/16" (74.5mm) 4" (100mm) & 2-7/8" (73mm) 11/32' 樹 2-7/8 11/32" (9mm) þ (74mm) (9mm) 5" (125mm) 3/8' ~ 3/8' 1-3/4 Æ 1-3/4″ (10mm) (10mm) (44.5mm) (44.5mm) Έ Ð Æ 4-1/8" (104.5mm) 3-7/8" (98.8mm) 3-1/8" (79.5mm) 3-1/8" (79.5mm) 4" (100mm) & 11/32' 11/32" (9mm) ф 5" (125mm) (9mm) 6 ⊕ dia. 3-3/8" (85.5mm) (78.8mm) dia. **ER Wheel Models** 2-3/8" (60mm) 2-3/8" (60mm) Only Ð Ð

Swivel 04 Caster


Number

Thermoplastic Rubber (41 Plain Bore Bearing)




3-7/8 F4IS03041 11/4 180 1 11/4 250 5 11/8 F4IS04041 F4IS05041 300 6<sup>1</sup>/8  $1^{1/4}$ 11/4

#### Polyurethane (41 Plain Bore Bearing)



#### Elastic Rubber (01 Roller Bearing)

Sealed Swivel and thread guards for added protection.




For swivel models add "S" to end of caster number. For rigid models add "R" to end of caster number. Caster Number

### Polypropylene (41 Plain Bore Bearing)



275 3-7/8 1 F4IB03041 F4IB04041 275 **1**<sup>1</sup>/4 5 11/8 11/4 290 61/8 11/4 F4IB05041

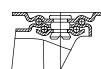
#### Soft Rubber (41 Plain Bore Bearing)



An excellent general purpose economical caster. F4 models feature double ball raceways.

#### **TYPICAL APPLICATIONS**

- · Dolly carts
- · Display carts
- Hotel equipment
- Institutional equipment
- · Food service racks and cases
- · Stock carts · Laundry trucks






# **Product Numbering System**

## **CASTERS**

16PD06201S is a 16 Series 6" x 2" swivel top plate caster with Polyurethane/Aluminum core wheel and straight roller bearing. See below for caster number breakdown.



order 41 or 00

depending on

wheel--see

wheel section

pages 147-193)

31 = 1-15/16

39 = 2 - 7/16

axle and nut.

### RIGS

16YA06201S is a Medium-heavy duty swivel rig that would accommodate the above 6" x 2" PD wheel.

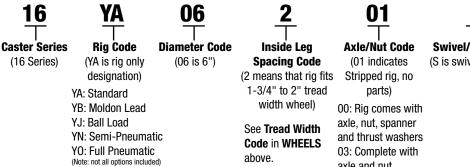
5: 2.8 to 3-3/8

7: 4 to 4-7/8

8:5 to 5-1/2

9: Over 5-1/2

6: 3-1/2 to 3-7/8





Swivel/Rigid Code (S is swivel, R is rigid)